

# **RatingsDirect**®

# **Deutsche Rueck Group**

#### **Primary Credit Analyst:**

Manuel Adam, Frankfurt + 49 693 399 9199; manuel.adam@spglobal.com

#### **Secondary Contact:**

Johannes Bender, Frankfurt + 49 693 399 9196; johannes.bender@spglobal.com

#### **Research Contributor:**

Alessandro Kress, Frankfurt; alessandro.kress@spglobal.com

### Table Of Contents

Credit Highlights

Outlook

**Key Assumptions** 

**Business Risk Profile** 

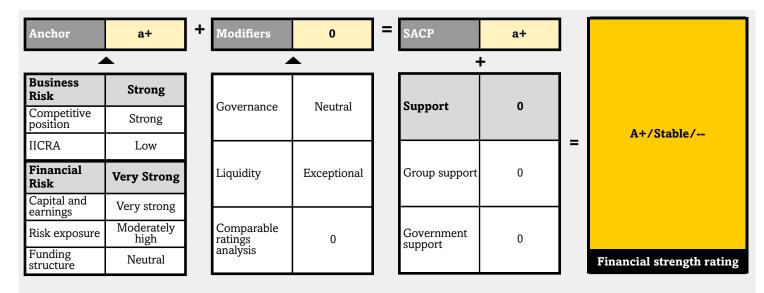
Financial Risk Profile

Other Key Credit Considerations

Related Criteria

Appendix

## **Deutsche Rueck Group**



IICRA--Insurance Industry And Country Risk Assessment. SACP--Stand-alone credit profile.

We choose the higher anchor of 'a+', given DR's significant strategic role in providing both diversification and risk-management know-how to public law insurers in Germany.

### Credit Highlights

Overview	
Key strengths	Key risks
Deutsche Rueck's (DR) competitiveness is underpinned by its preferred property reinsurer status for the German public law insurance (PLI) sector.	Exposure to natural catastrophes could lead to capital and earnings volatility.
Robust capital buffers at the 'AAA' level of our risk-based capital adequacy model, coupled with sound solvency.	Limited geographic and product diversification compared with higher-rated peers within the reinsurance sector.
Diversified portfolio across the property and casualty (P&C) reinsurance business and an ongoing expansion strategy outside of Germany and Europe.	

We believe DR will maintain its unique competitive position as the main reinsurer for the German PLI sector We anticipate that DR will further solidify its market position in the sector by leveraging its preferred status and deep-rooted client relationships. These elements should also enable the group to generate stable business and earnings.

Capitalization will remain a key strength, supported by DR's underwriting discipline and conservative reserving strategy. According to our risk-based capital model, the group's capitalization has remained at the 'AAA' level. As a result of DR's relatively conservative asset allocation, solid reserving strategy, and prudent underwriting practices we believe that the capital buffers will continue to be supported. Its capital adequacy has proved resilient during volatile financial market conditions despite a decline in the market value of its bonds and equities.

We choose the higher anchor of 'a+' to reflect that DR plays a significant strategic role as a provider of diversification and risk-management know-how to public law insurers in Germany. DR's strategic position in the PLI sector is a key advantage in terms of business generation, network effects, and capital support in a potential stress scenario.

#### **Outlook: Stable**

The outlook is stable because we expect DR Group will maintain comfortable excess capital at the 'AAA' stress level, according to our risk-based capital model, benefitting from an ongoing prudent reserving strategy. We also expect the group will generate healthy business in the PLI sector and the broader market over the next 12-24 months.

#### Downside scenario

We could lower the ratings on DR's core subsidiaries if:

- The group discloses weaker underlying profitability than we forecast in our base case;
- We believe the group's capital and earnings volatility could increase, for example because of increasing net exposure to natural catastrophes; or
- The group's strong ties to the German PLI sector weaken significantly.

### Upside scenario

We see a positive rating action as remote at this stage given DR's more limited diversification outside the German reinsurance market compared with higher-rated peers.

### **Key Assumptions**

- We expect Germany's GDP to increase by 1.5% in 2022. For 2023 we forecast a contraction by 0.3%, followed by annual growth of 1.0%-1.5% in 2024-2025.
- Inflationary pressures will be coupled with unemployment of 3%-4% through 2022-2025.
- Rising long term-interest rates (annual average) in the eurozone to 2.3% and 2.5% and in Germany to 2.0% and 2.2% in 2023-2024.

Deutsche Rueck GroupKey Metrics										
	2023f	2022f	2021	2020	2019	2018	2017	2016		
Gross premium written (Mil. €)	>1400	>1400	1,392.7	1,213.3	1,107.9	1,108.4	1,201.6	1,175.0		
Net income (Mil. €)	8-12	8-12	3.5	9.7	13.5	56.0	3.0	14.5		
Return on shareholders' equity (%)	>2	>2	1.1	3.2	4.6	22.1	0.0	0.1		
P/C: Net combined ratio (%)	97-99	97-99	101.8	94.9	98.3	95.9	1.0	1.0		

Deutsche Rueck GroupKey Metrics (cont.)										
	2023f	2022f	2021	2020	2019	2018	2017	2016		
S&P Global Ratings capital adequacy	Excellent									
Financial leverage including pension deficit as debt (%)	<30	<30	28.2	28.4	17.0	18.0	0.2	0.2		
EBITDA fixed-charge coverage (x)	>5	>5	7.0	25.7	20.2	50.4	23.0	10.6		
P/C: Return on revenue (%)	N/A	N/A	2.1	3.6	4.3	6.6	0.1	0.0		
Net investment yield (%)	N/A	N/A	2.6	2.5	2.2	2.6	0.0	0.0		

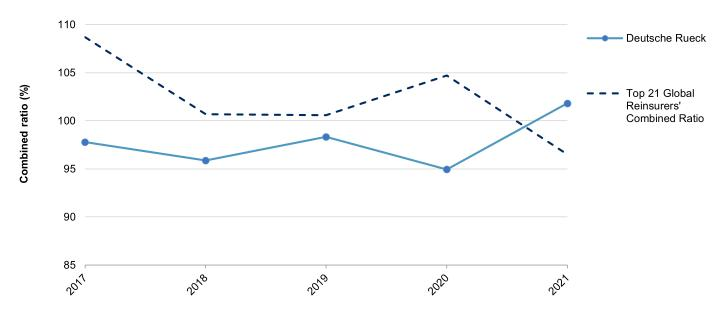
f--S&P Global Ratings forecast. N/A--Not applicable.

### **Business Risk Profile: Strong**

We see DR as the go-to reinsurer in the German PLI sector, with the P&C insurance market accounting for the majority of the group's business. DR's long-standing and well-established relationships with its key clients gives it a competitive edge over its peers. With its business model and integration in the German PLI sector, DR has a unique strategy and business position in the segment. The group continues to cautiously diversify its business via its two operating entities, Deutsche Rueckversicherung AG (DR AG) and Deutsche Rueckversicherung Schweiz (DR Swiss), by focusing on selected European clients. In addition, the group is steadily increasing its presence in the Middle East and Latin America. In 2023 DR aims to enter some Asian markets under its strategy of greater geographical diversification and business expansion outside of Europe and Germany. In our opinion, this is a prospective growth driver that will increase the group's top- and bottom-line diversification. Nevertheless, we believe DR's current business will remain dominated by Germany in the short term.

Although we expect to see some pressure on its investments in 2022, given unfavorable market conditions, we expect the group will remain profitable. It has historically demonstrated stable underwriting performance with a five-year average (2021-2017) net combined ratio (loss and expense) of about 97.8%, which is stronger than the average for the global reinsurance market of about 102.2%. We expect DR will continue its prudent underwriting practices, including further reserve strengthening. DR's higher combined ratio of 101.8%, compared to peers' 96.5%, in 2021 was mainly driven by its higher exposure in Germany and the floods caused by the low-pressure system "Bernd" in July of that year. We think DR's solid capital adequacy, effective retrocession protection, large equalization provision, and solid underlying underwriting profitability will likely cushion the negative effects of inflation, capital market volatility, and a higher frequency and severity of natural catastrophe claims on capital and earnings over the next two-to-three years. Overall, we believe the group's underwriting performance will remain stable over 2023-2024, with a combined ratio of 97%-99%, leading to a net income of about €8 million-€12 million. Furthermore, we do not expect DR's performance to materially deviate from peers that operate in similar geographies and business lines.

Chart 1 Deutsche Rueck Group's Prudent Underwriting Remains A Key Strength



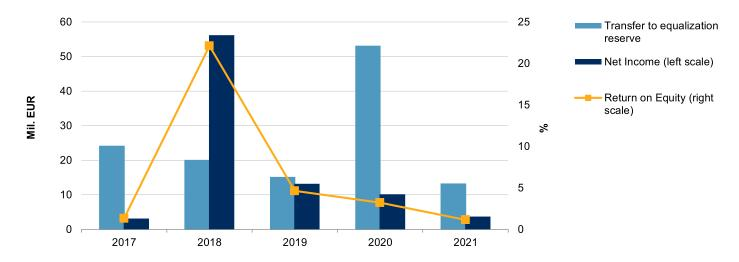
Note: The top 21 global reinsurers are Alleghany, Arch, Ascot, Aspen, AXIS, China Re, Everest Re, Fairfax, Fidelis, Hannover Re, Hiscox, Lancashire, Lloyd's, Markel, Munich Re, PartnerRe, Qatar Ins., RenaissanceRe, SCOR, Sirius, and Swiss Re.

Copyright © 2022 by Standard & Poor's Financial Services LLC. All rights reserved.

### Financial Risk Profile: Very Strong

In our opinion, DR's excess of capital at the 'AAA' level comes mainly from its established track record of generating sound profits, successful underwriting efforts in the PLI business, and continuous balance-sheet strengthening. In our base-case scenario, we anticipate that DR will continue to increase its capital over the next two years through building-up reserves and the generation of consistent and stable earnings.

Chart 2 **Deutsche Rueck Group's Conservative Reserving Strategy And Earnings Generation Capability Drives AAA Capitalization** 



Source: S&P Global Ratings.

Copyright © 2022 by Standard & Poor's Financial Services LLC. All rights reserved.

DR's risk appetite and exposures are lower than those of most of its global reinsurance peers, despite its exposure to potential capital and earnings volatility via natural catastrophe risks. We also recognize DR's ability to withstand extreme claim events such as a one-in-250-year claim. In our opinion, DR also benefits from its ability to share risks with the PLI sector and raise funds in the form of equity and hybrid capital from its PLI shareholders.

The group has demonstrated its access to financial markets by issuing a €62 million hybrid in 2016 and another €60 million hybrid through its subsidiary DR Swiss by the end of 2020. However, when compared to large reinsurers, the group has a somewhat limited track record of raising funds from capital markets, in our opinion.

### **Other Key Credit Considerations**

#### Governance

DR has demonstrated a clear focus on key areas and has successfully implemented strategic initiatives, particularly to maintain its strong position in core markets. It plans to diversify its business by further expanding outside the PLI sector. The group benefits from diligent strategic planning and an experienced management team.

### Liquidity

The group's liquidity profile is sound thanks to its various liquid sources such as premium income, its favorable liability profile, and very liquid asset portfolio. The group can generate recurring cash flows from its operations and we do not foresee any refinancing concerns.

### Accounting considerations

Both DR Group and DRAG report according to German generally accepted accounting principles (GAAP), whereas DR Swiss' financial statements are prepared under Swiss GAAP. Our analysis is based mainly on the consolidated accounts. DR Group has a conservative approach to its accounting.

In our assessment of earnings, we take into account internal figures on ultimate loss and combined ratios after reviewing the group's reserves. We also adjust EBITDA for movements in equalization reserves for our analysis of fixed-charge coverage to better compare it with global reinsurers.

### **Related Criteria**

- Environmental, Social, And Governance Principles In Credit Ratings, Oct. 10, 2021
- Hybrid Capital: Methodology And Assumptions, March 2, 2022
- Criteria | Insurance | General: Insurers Rating Methodology, July 1, 2019
- General Criteria: Hybrid Capital: Methodology And Assumptions, July 1, 2019
- Criteria | Insurance | Property/Casualty: Assessing Property/Casualty Insurers' Loss Reserves, Nov. 26, 2013
- · Criteria | Insurance | General: Refined Methodology And Assumptions For Analyzing Insurer Capital Adequacy Using The Risk-Based Insurance Capital Model, June 7, 2010

### **Appendix**

Deutsche RueckCredit Metrics History					
Ratio/Metric	2021	2020	2019	2018	2017
S&P Global Ratings capital adequacy*	Excellent	Excellent	Excellent	Excellent	Excellent
Total invested assets	2545.6	2375.5	2200.5	2078.9	1934.9
Total shareholder equity	310.2	306.5	300.8	280.8	225.6
Gross premiums written	1392.7	1213.3	1107.9	1108.4	1201.6
Net premiums written	929.1	775.5	725.9	733.5	709.0
Net premiums earned	920.3	780.7	736.2	728.8	705.8
Reinsurance utilization (%)	33.3	36.1	34.5	33.82%	40.99%
EBIT	14.1	12.2	26.9	80.1	25.9
Net income (attributable to all shareholders)	3.5	9.7	13.5	56.0	3.0
Return on revenue (%)	2.5	6.2	4.9	12.21%	5.88%
Return on assets (excluding investment gains/losses) (%)	0.9	2.0	1.6	4.24%	2.04%
Return on shareholders' equity (reported) (%)	1.1	3.2	4.6	22.11%	1.30%
P/C: net combined ratio (%)	101.8	94.9	98.3	95.88%	97.78%
P/C: net expense ratio (%)	26.2	29.7	30.5	29.62%	29.50%
P/C: return on revenue (%)	2.1	3.6	4.3	6.65%	5.16%
Life: Net expense ratio (%)	69.5	92.3	71.7	79.77%	63.54%
EBITDA fixed-charge coverage (x)	7.0	25.7	20.2	50.42	23.02
EBIT fixed-charge coverage (x)	7.0	25.7	20.2	50.42	23.02

Deutsche RueckCredit Metrics History (cont.)										
Ratio/Metric	2021	2020	2019	2018	2017					
EBIT fixed-charge coverage including realized and unrealized gains/losses (x)	4.2	6.2	14.4	42.82	13.83					
Financial obligations / EBITDA adjusted	5.2	2.4	1.6	0.65	1.43					
Financial leverage including pension deficit as debt (%)	28.2	28.4	17.0	18.02%	21.49%					
Net investment yield (%)	2.6	2.5	2.2	2.57%	3.05%					
Net investment yield including investment gains/(losses) (%)	2.7	2.5	2.4	4.41%	3.17%					

Business And Financial Risk Matrix											
Business	Financial risk profile										
risk profile	Excellent	Very Strong	Strong	Satisfactory	Fair	Marginal	Weak	Vulnerable			
Excellent	aa+	aa	aa-	a+	a-	bbb	bb+	b+			
Very Strong	aa	aa/aa-	aa-/a+	a+/a	a-/bbb+	bbb/bbb-	bb+/bb	b+			
Strong	aa-/a+	a+/a	a/a-	a-/bbb+	bbb+/bbb	bbb-/bb+	bb/bb-	b+/b			
Satisfactory	a	a/a-	a-/bbb+	bbb+/bbb	bbb/bbb-	bb+/bb	bb-/b+	b/b-			
Fair	a-	a-/bbb+	bbb+/bbb	bbb/bbb-	bbb-/bb+	bb/bb-	b+/b	b-			
Weak	bbb+/bbb	bbb/bbb-	bbb-/bb+	bb+/bb	bb/bb-	bb-/b+	b/b-	b-			
Vulnerable	bbb-/bb+	bb+/bb	bb/bb-	bb-/b+	b+/b	b/b-	b-	b-			

Note: Where table indicates two possible outcomes, we determine the anchor as follows: For financial risk profiles that we assess as satisfactory or stronger, we consider the relative strength of both the business risk and financial risk profiles within the cell. This is based on a holistic assessment of the relative strengths of the rating factors of the business risk profile and financial risk profile. For financial risk profiles that we assess as fair or weaker, we typically place more weight on the relative strength of the rating factors of the financial risk profile.

### Ratings Detail (As Of December 1, 2022)\*

### **Operating Companies Covered By This Report**

### **Deutsche Rueckversicherung AG**

Financial Strength Rating

A+/Stable/--Local Currency

**Issuer Credit Rating** 

Local Currency A+/Stable/--

### **Deutsche Rueckversicherung Schweiz AG**

Financial Strength Rating

Local Currency A+/Stable/--

Issuer Credit Rating

Local Currency A+/Stable/--

**Domicile** Germany

<sup>\*</sup>Unless otherwise noted, all ratings in this report are global scale ratings. S&P Global Ratings' credit ratings on the global scale are comparable across countries. S&P Global Ratings' credit ratings on a national scale are relative to obligors or obligations within that specific country. Issue and debt ratings could include debt guaranteed by another entity, and rated debt that an entity guarantees.

Copyright © 2022 by Standard & Poor's Financial Services LLC. All rights reserved.

No content (including ratings, credit-related analyses and data, valuations, model, software or other application or output therefrom) or any part thereof (Content) may be modified, reverse engineered, reproduced or distributed in any form by any means, or stored in a database or retrieval system, without the prior written permission of Standard & Poor's Financial Services LLC or its affiliates (collectively, S&P). The Content shall not be used for any unlawful or unauthorized purposes. S&P and any third-party providers, as well as their directors, officers, shareholders, employees or agents (collectively S&P Parties) do not guarantee the accuracy, completeness, timeliness or availability of the Content. S&P Parties are not responsible for any errors or omissions (negligent or otherwise), regardless of the cause, for the results obtained from the use of the Content, or for the security or maintenance of any data input by the user. The Content is provided on an "as is" basis. S&P PARTIES DISCLAIM ANY AND ALL EXPRESS OR IMPLIED WARRANTIES, INCLUDING, BUT NOT LIMITED TO, ANY WARRANTIES OF MERCHANTABILITY OR FITNESS FOR A PARTICULAR PURPOSE OR USE, FREEDOM FROM BUGS, SOFTWARE ERRORS OR DEFECTS, THAT THE CONTENT'S FUNCTIONING WILL BE UNINTERRUPTED OR THAT THE CONTENT WILL OPERATE WITH ANY SOFTWARE OR HARDWARE CONFIGURATION. In no event shall S&P Parties be liable to any party for any direct, incidental, exemplary, compensatory, punitive, special or consequential damages, costs, expenses, legal fees, or losses (including, without limitation, lost income or lost profits and opportunity costs or losses caused by negligence) in connection with any use of the Content even if advised of the possibility of such damages.

Credit-related and other analyses, including ratings, and statements in the Content are statements of opinion as of the date they are expressed and not statements of fact. S&P's opinions, analyses and rating acknowledgment decisions (described below) are not recommendations to purchase, hold, or sell any securities or to make any investment decisions, and do not address the suitability of any security. S&P assumes no obligation to update the Content following publication in any form or format. The Content should not be relied on and is not a substitute for the skill, judgment and experience of the user, its management, employees, advisors and/or clients when making investment and other business decisions. S&P does not act as a fiduciary or an investment advisor except where registered as such. While S&P has obtained information from sources it believes to be reliable, S&P does not perform an audit and undertakes no duty of due diligence or independent verification of any information it receives. Ratingrelated publications may be published for a variety of reasons that are not necessarily dependent on action by rating committees, including, but not limited to, the publication of a periodic update on a credit rating and related analyses.

To the extent that regulatory authorities allow a rating agency to acknowledge in one jurisdiction a rating issued in another jurisdiction for certain regulatory purposes, S&P reserves the right to assign, withdraw or suspend such acknowledgment at any time and in its sole discretion. S&P Parties disclaim any duty whatsoever arising out of the assignment, withdrawal or suspension of an acknowledgment as well as any liability for any damage alleged to have been suffered on account thereof.

S&P keeps certain activities of its business units separate from each other in order to preserve the independence and objectivity of their respective activities. As a result, certain business units of S&P may have information that is not available to other S&P business units. S&P has established policies and procedures to maintain the confidentiality of certain non-public information received in connection with each analytical process.

S&P may receive compensation for its ratings and certain analyses, normally from issuers or underwriters of securities or from obligors. S&P reserves the right to disseminate its opinions and analyses. S&P's public ratings and analyses are made available on its Web sites, www.standardandpoors.com (free of charge), and www.ratingsdirect.com (subscription), and may be distributed through other means, including via S&P publications and third-party redistributors. Additional information about our ratings fees is available at www.standardandpoors.com/usratingsfees.

STANDARD & POOR'S, S&P and RATINGSDIRECT are registered trademarks of Standard & Poor's Financial Services LLC.